

PARTICIPANT REGISTRATION STEP BY STEP

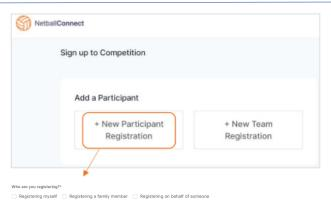
<u>Registration Link</u> - Use the link provided by your club.



If the participant has never created an account with Netball Connect, select New User – Register.

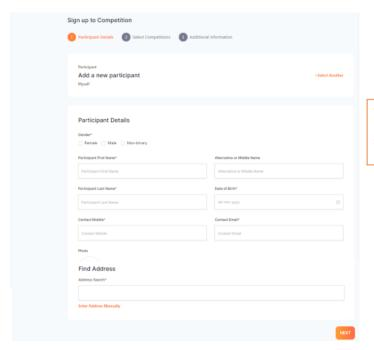
If the participant has already downloaded the Netball Connect app and created an account, they can login using the same username (email) and password.

If you have an account and have forgotten your password, please select Forgot/Reset Password.



If the participant is new, select +New Participant Registration then select who you are registering, either yourself, a family member or on behalf of someone else.

If the participant already has an account, select the name of the participant you are registering.

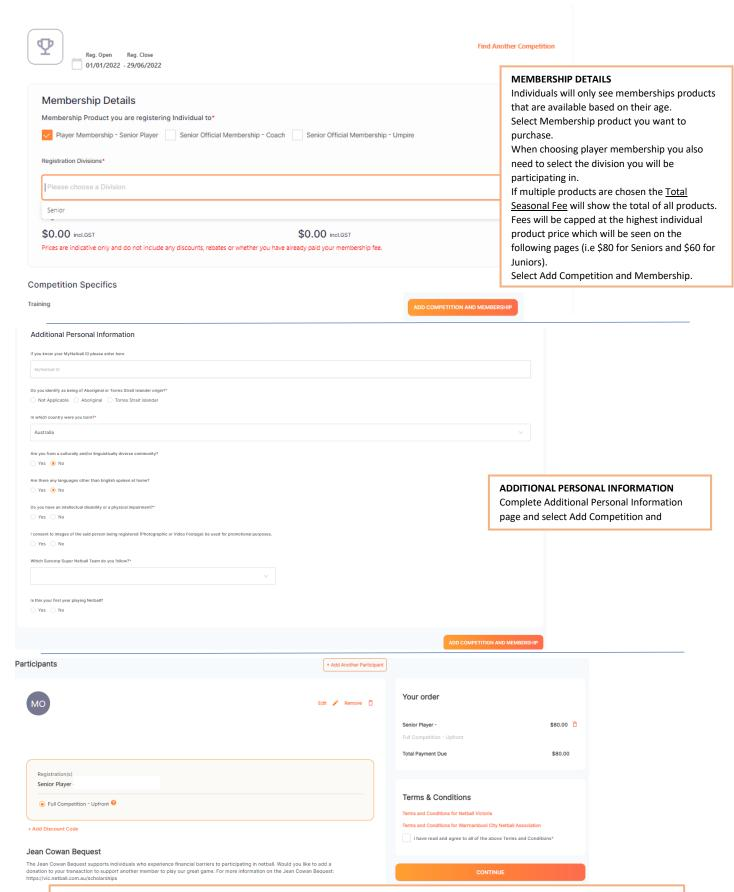


Complete all required Participant Details fields.

Select Next



PARTICIPANT REGISTRATION STEP BY STEP



PARTICIPANTS

Will be asked to pay for the Full Competition Fee – Upfront. This your Netball Victoria Membership.

Your Order will show the membership products you have chosen to purchase. It is here where additional products will be discounted. Click continue and complete payment details to finalise purchase. If your club has chosen to activate the shop this will appear on the next screen prior to payment details.